



Micro Commercial Components 20736 Marilla Street Chatsworth

CA 91311

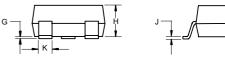
Phone: (818) 701-4933 (818) 701-4939 Fax:

SI2304

Enhancement Mode Field Effect Transistor

N-Channel

SOT-23 1.GATE 2. SOURCE 3. DRAIN



DIMENSIONS					
	INCHES		MM		
DIM	MIN	MAX	MIN	MAX	NOTE
Α	.110	.120	2.80	3.04	
В	.083	.104	2.10	2.64	
С	.047	.055	1.20	1.40	
D	.035	.041	.89	1.03	
Е	.070	.081	1.78	2.05	
F	.018	.024	.45	.60	
G	.0005	.0039	.013	.100	
Н	.035	.044	.89	1.12	
J	.003	.007	.085	.180	
K	.015	.020	.37	.51	

Suggested Solder Pad Layout inches

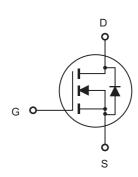
Features

- Halogen free available upon request by adding suffix "-HF"
- Lead Free Finish/RoHS Compliant ("P" Suffix designates RoHS Compliant. See ordering information)
- Epoxy meets UL 94 V-0 flammability rating
- Moisture Sensitivity Level 1
- 30V,2.5A, $R_{DS(ON)}=65m \Omega @V_{GS}=10V$ 30V,2.0A, $R_{DS(ON)}$ =90m Ω @V_{GS}=4.5V
- High dense cell design for extremely low R_{DS(ON)}
- Rugged and reliable
- Lead free product is acquired
- SOT-23 Package
- Marking Code: S4

Maximum Ratings @ 25°C Unless Otherwise Specified

Symbol	Parameter	Rating	Unit	
V_{DS}	Drain-source Voltage	30	V	
I_D	Drain Current-Continuous	2.5	Α	
I _{DM}	Drain Current-Pulsed	10	Α	
V_{GS}	Gate-source Voltage	± 20	V	
P _D	Total Power Dissipation	0.25	W	
R⊕JA	Thermal Resistance Junction to Ambient	500	°C/W	
T_J	Operating Junction Temperature	-55 to +150	°C	
T _{STG}	Storage Temperature	-55 to +150	°C	

Internal Block Diagram





SI2304

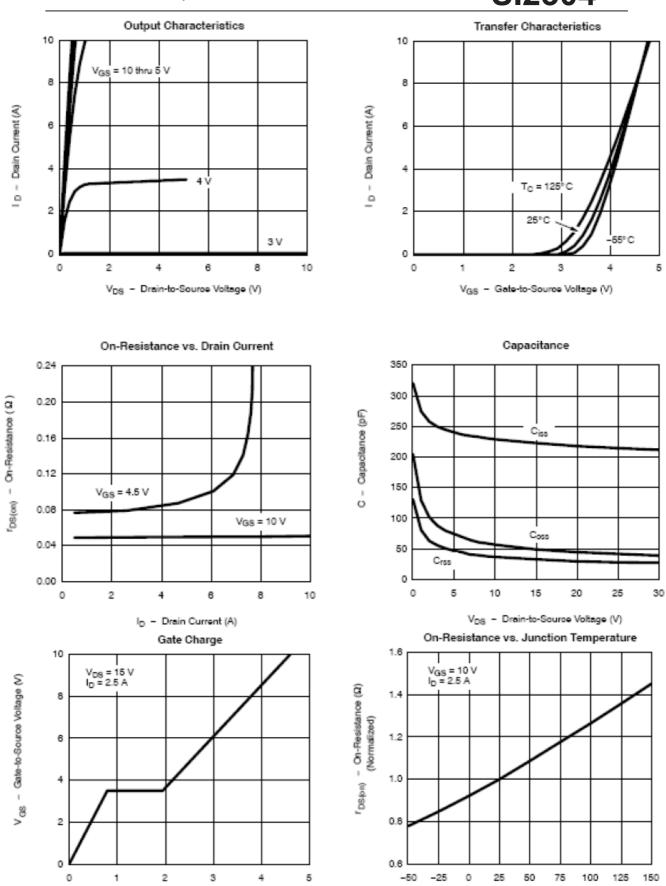
Electrical Characteristics T_A = 25°C unless otherwise noted

Parameter	Symbol	Test Condition	Min	Тур	Max	Units
Off Characteristics						
Drain-Source Breakdown Voltage	BVDSS	Vgs = 0V, ID =250μA	30			V
Zero Gate Voltage Drain Current	IDSS	Vps =30V, Vgs =1V			1	μΑ
Gate Body Leakage Current, Forward	Igssf	Vgs = 20V, Vps = 0V			100	nA
Gate Body Leakage Current, Reverse	Igssr	Vgs = -20V, Vps = 0V			-100	nA
On Characteristics						
Gate Threshold Voltage	VGS(th)	Vgs = Vps, Ip =250μA	1		3	V
Static Drain-Source On-Resistance	RDS(on)	Vgs =10V, ID =2.5A			65	mΩ
		Vgs =4.5V, ID =2A			90	mΩ
Forward Transconductance	gFS	VDS =4.5V, ID =2.5A		4.6		S
Dynamic Characteristics						
Input Capacitance	Ciss	Vps =15V, Vgs = 0V,		240		pF
Output Capacitance	Coss	f = 1.0 MHz		110		pF
Reverse Transfer Capacitance	Crss	1 - 1.0 WIHZ		17		pF
Switching Characteristics						
Turn-On Delay Time	td(on)	\\\\\\\\\\\\\\\\\\\\\\\\\\\\\\\\\\\\\\		8	20	ns
Turn-On Rise Time	tr	$V_{DD} = 15V$, $I_{D} = 1A$, $V_{GEN} = 10V$, $R_{G} = 6Ω$,		12	30	ns
Turn-Off Delay Time	td(off)	VGEN=10V, RG=6Ω, - RL=15Ω		17	35	ns
Turn-Off Fall Time	tf	KL-1302		8	20	ns
Total Gate Charge	Qg	\/po =45\/		4.5	10	nC
Gate-Source Charge	Qgs	VDS =15V, ID =2.5A, VGS =10V		8.0		nC
Gate-Drain Charge	Qgd	V 455 = 10 V		1.0		nC
Drain-Source Diode Characteristics and Maximun Ratings						
Drain-Source Diode Forward Voltage	VsD	VGS = 0V, IS =1.25A			1.2	V



SI2304

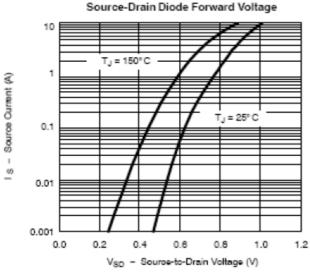
T_J - Junction Temperature (°C)

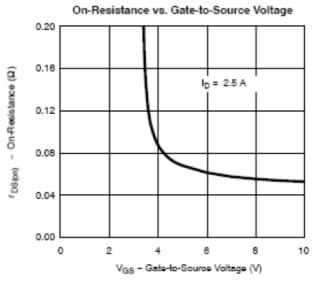


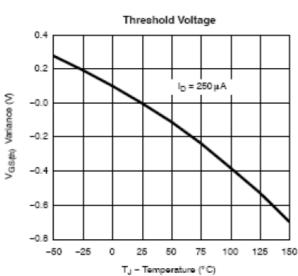
Og - Total Gate Charge (nC)

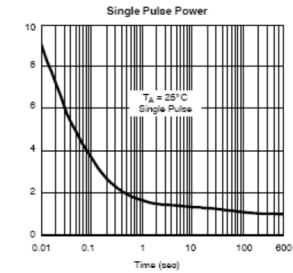


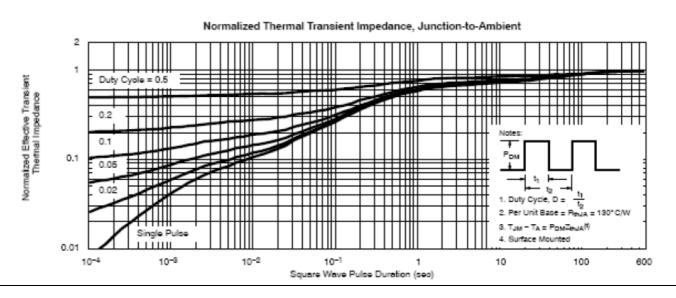
SI2304











Power (W)



Ordering Information:

Device	Packing
Part Number-TP	Tape&Reel: 3Kpcs/Reel

Note: Adding "-HF" suffix for halogen free, eg. Part Number-TP-HF

IMPORTANT NOTICE

Micro Commercial Components Corp. reserves the right to make changes without further notice to any product herein to make corrections, modifications, enhancements, improvements, or other changes. **Micro Commercial Components Corp.** does not assume any liability arising out of the application or use of any product described herein; neither does it convey any license under its patent rights, nor the rights of others. The user of products in such applications shall assume all risks of such use and will agree to hold **Micro Commercial Components Corp.** and all the companies whose products are represented on our website, harmless against all damages.

LIFE SUPPORT

MCC's products are not authorized for use as critical components in life support devices or systems without the express written approval of Micro Commercial Components Corporation.

CUSTOMER AWARENESS

Counterfeiting of semiconductor parts is a growing problem in the industry. Micro Commercial Components (MCC) is taking strong measures to protect ourselves and our customers from the proliferation of counterfeit parts. MCC strongly encourages customers to purchase MCC parts either directly from MCC or from Authorized MCC Distributors who are listed by country on our web page cited below. Products customers buy either from MCC directly or from Authorized MCC Distributors are genuine parts, have full traceability, meet MCC's quality standards for handling and storage. MCC will not provide any warranty coverage or other assistance for parts bought from Unauthorized Sources. MCC is committed to combat this global problem and encourage our customers to do their part in stopping this practice by buying direct or from authorized distributors.